

Read this document carefully before using this device. The guarantee will be expired by device demages if you don't attend to the directions in the user manual. Also we don't accept any compensations for personal injury, material damage or capital disadvantages.

CAL ET2412 ON/OFF HEAT CONTROLLER

Thank you for choosing CAL ET2412 ON/OFF Heat Controller.

- * 77 x 35mm sized.
- * Single NTC sensor input.
- * Zero point input shift.
- * Selectable heating or cooling control for C1 relay output.
- * A1 Relay output for alarm control.
- * Selectable independent, deviation and band alarm types.
- * In the case of sensor failure, relay state can be set to ON or OFF.
- * Upper and lower setpoint limits can be adjusted.
- * Temperature unit can be selected as °C or °F.





R_NHS Compliant



1 - Supply Voltage 230.....230V AC

024.....24V AC/DC 012.....12V AC/DC

SM......7-24VAC/9-30VDC

2 - Relay Current Selection 08.....8A Relay Output

CONNECTION DIAGRAM



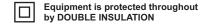
CAL ET2412 is intended for installation within control panels. Make sure that the device is used only for intended purpose. The shielding must be grounded on the instrument side. During an installation, all of the cables that are connected to the device must be free of electrical power. The device must be protected against inadmissible humidity, vibrations, severe soiling. Make sure that the operation temperature is not exceeded.

All input and output lines that are not connected to the supply network must be laid out as shielded and twisted cables. These cables should not be close to the power cables or components. The installation and electrical connections must be carried out by a qualified staff and must be according to the relevant locally applicable regulations.












Holding screw 0.4-0.5Nm.



Note:

- 1) Mains supply cords shall meet the requirements of IEC 60227 or IEC 60245.
- 2) In accordance with the safety regulations, the power supply switch shall bring the identification of the relevant instrument and it should be easily accessible by the operator.



WEST Control Solutions The Hyde Business Park Brighton East Sussex BN2 4JU United Kingdom : +44 (0) 1273 606271 +44 (0) 1273 609990

TECHNICAL SPECIFICATIONS

		INPUT)
Input Type		Scale Range	Accuracy
NTC Sensor Resistance	EN 60751	-60.0150.0 °C -76.0302.0°F	± 1% (for full scale) ± 1 Digit
		ENVIRONMENTAL CONDITIONS	

Ambient/Storage temperature	0 +50 / °C -25 +70°C(without icing)
Relative Humidity	Max. humidity 80% for temperatures up to 31°C decreasing linearly to 50% relative humidity at 40°C.
Protection Class	According to EN60529; Front panel: IP65 Rear panel: IP20
Height	Max. 2000m

Do not use the device in locations subject to corrosive and flammable gasses.

ELECTRICAL CHARACTERISTICS

Supply	230V AC +%10 -%20, 50/60Hz or 12/24V AC/DC ±%10
Power Consumption	Max. 3VA
Wiring	Power connector : 2.5mm² screw-terminal, Signal connector : 1,5mm² screw-terminal conenction.
Line Resistance	Max. 100ohm
Data Retention	EEPROM (Min. 10 years)
EMC	EN 61326-1: 2013 (Performance criterion B is satisfied for EN 61000-4-3)
Safety Requirements	EN 61010-1: 2012 (Pollution degree 2, overvoltage category II)
Indicator	4 digits, 12.5mm, 7 segment red LED

OUTPUT

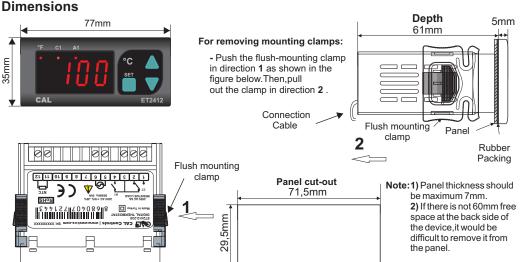
C1 Output	250V AC, 8A (for resistive load), NO and NC control output.
A1 Output	250V AC, 8A (for resistive load), NO control output.
Life Expectancy for Relay	30.000.000 Switching for no-load operation: 300.000 switching for 8A resistive load at 250VA

CONTROL

Control Type	Single-setpoint and alarm control.
Control Algorithm	On-Off Control.
A/D Converter	12 bit resolution, 100ms sampling time.
Hysteresis	Adjustable between 0.1 and 20.0°C/F.


Housing Type	Suitable for flush-panel mounting according to DIN 43 700.
Dimensions	W77xH35xD61mm
Weight	Approx. 215g (After packing)
Enclosure Materials	Self extinguishing plastics

While cleaning the device, solvents (thinner, benzine, acid etc.) or corrosive materials must not be used.



1/2 ET2412-E-01-151012

Programming Diagram





WEST Control Solutions The Hyde Business Park Brighton East Sussex BN2 4JU United Kingdom Tel: +44 (0) 1273 606271 Fax: +44 (0) 1273 609990

2/2 ET2412-E-01-151012