

Product Specification

West 8100 1/8 DIN Process Controller



The West 8100 combine's technical functionality, field flexibility and ease of use to give you the best in comprehensive process control.

- Heat/Cool operation
- Two process alarms
- Loop alarm
- RS485 comms

- Ramping setpoint
- Auto/manual tuning
- Dual setpoint selection
- PC configuration



(

Technical Data

Features

Control Types Auto/Manual

Output Configuration

Alarm 1 & 2 Types Human Interface PC Configuration

Input

Thermocouple

RTD

DC Linear

Impedance Accuracy Sampling

Sensor Break Detection

Outputs & Options

Control & Alarm Relays
Control SSR Outputs
Solid State (Triac) Outputs
Control DC Outputs
Retransmit Outputs
Communications

Operating & Environmental

Dual Setpoint Selection

Temperature & RH

Power Supply Front Panel Protection Approvals and Certification Full PID with Pre-tune, Self-tune, Manual Tuning, or On-Off control. Heat only or heat & cool

Selectable from front panel, with bumpless transfer

Up to 3 total. Max 2 for control (Heat & Cool), max 2 for Alarms,

max 1 for retransmit Process value or Setpoint

Process high, process low, SP deviation, band, logical OR and hysteresis. Also 1 loop alarm $\,$

4 button operation, dual 4 digit 10mm & 8mm high LED displays, plus 3 LED indicators

Off-line configuration from serial port to dedicated config socket (comms option not required)

J, K, R, S, T, B, L, & N.

3 Wire PT100, 50Ω per lead maximum (balanced)

0-20/4-20mA, 0-50/10-50mV, 0-5/1-5/0-10/2-10V. Scaleable -1999 to 9999, dec point available

>100M Ω for Thermocouple and mV ranges, 47K Ω for V ranges and 4.7 Ω for mA ranges

+/- 0.25% of input span +/- 1 LSD (T/C CJC better than 0.7°C)

4 per second, 14 bit resolution approximately

<2 secs (except zero based DC ranges), control O/P's turn off, high alarms activate for T/C and mV ranges, low alarms activate for RTD, mA or V ranges

Contacts SPDT 2 Amp resistive at 240V AC, >500,000 operations

Drive capability >4.2V DC in 1K Ω (10V 500 Ω version available)

0.01 to 1 Amp AC 20 to 280V, 47 to 63Hz

0-20/4-20mA into 500 Ω max, 0-10/0-5V into 500 Ω min. Accuracy typically +/- 0.5% 0-20/4-20mA into 500 Ω max, 0-10/0-5V into 500 Ω min. Accuracy typically +/- 0.25%

2 Wire RS485, 1200 to 9600 Baud, West ASCII (Modbus Optional)

Selects between 2 SP's using volt free or TTL input (SP1 = -0.6 to 0.8V, SP2 = 2 to 24V)

0 to 55°C (-20 to 80°C storage), 20% to 95% RH non-condensing

100 to 240V 50/60Hz 7.5VA (optional 20 to 50V AC 7.5VA/22 to 65V DC 4W)

IEC IP66 (Behind panel protection is IP20)

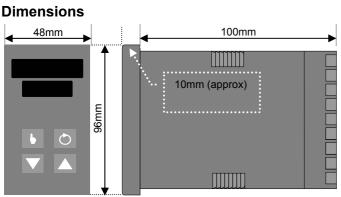
CE, UL & ULc

West Instruments

The Hyde Business Park Brighton BN2 4JU. UK

Tel: +44 (0) 1273 606271 Fax: +44 (0) 1273 609990 e-mail: info@westinstruments.com

Web: www.westinstruments.com



Cut out 45mm +0.5 +0.5 92mm

Field Reconfiguration

Input

Configurable to any type, no extra parts required

Output 1

Type is fixed as ordered. Either Relay/SSR (selectable), Triac or DC Linear (selectable for mV, mA, Volts)

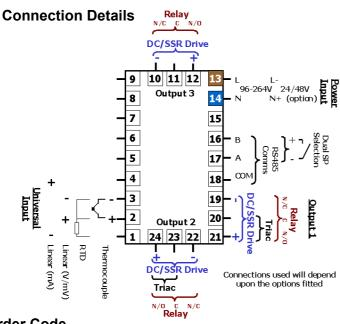
Output 2

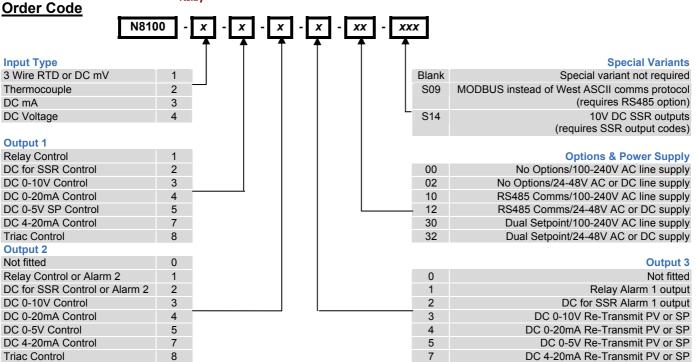
Configurable as Cool O/P or Alarm via plugin Relay, SSR, Triac or DC Linear modules **Output 3**

Configurable as Alarm via plug-in Relay or SSR modules, or retransmit using DC Linear module

Option Slot

Configurable as RS485 comms or dual setpoint selection, via plug-in modules





In accordance with our policy of continuous improvement, we reserve the right to change specifications from those shown in this document.





HENGSTIER

